

VCL-T1oP (8T1 Port GE Version)

8T1 over Packet / TDM over IP

Product Overview

Valiant's 'VCL-T1oP' T1 TDM over Packet (8 T1 Port GE Version) TDM over IP equipment supports transmission of up to 8 x T1 links over IP / Ethernet, MEF or MPLS Pseudo-wire networks.

The 'VCL-T10P' T1 over Packet (8 T1 Port GE Version) TDM over IP equipment, equipped with a highly reliable clock recovery mechanism for low jitter and wander control, even under variable network conditions.

8 T1 Port T1oP equipment provides 2 x GigE electrical ports along with 2 x Gigabit optical ports which allow the Users to implement 1+1 add-drop (Drop-Insert), Ethernet link redundancy (Rapid Spanning Tree Protocol and Ethernet Port Trunking) and QoS by implementing 802.1Q based VLAN, Differentiated Services (Diffserv / DSCP), Port based Priority and 802.1p packet priority classification protocols for network optimization.

The 'VCL-T10P' T1 over Packet (8 T1 Port GE Version) TDM over IP equipment also optimizes on the network usage, such that the bandwidth used by the T10P equipment on the packet network is limited to the corresponding to the number of T1 ports and the time-slots that are being transported over the Ethernet / packet network.



Purpose of TDM over Packet technology

Telecom companies and enterprise users can save network and equipment cost and generate additional revenue by offering different types of services over a single packet-switched infrastructure by the use of T1oP equipment. The T1oP equipment is also suitable for connecting to Ethernet / packet wireless equipment to achieve fast deployment of T1 services over wireless Ethernet networks. One particular application is to build T1 links with low cost Wireless LAN bridges, replacing expensive TDM/T1 microwave radios.

The 8 x T1 over Ethernet (VCL-T1oP) multiplexer may be used to provide legacy TDM services over Gigabit Ethernet optical fiber, or wireless Ethernet/IP networks.

How the TDM over Packet (8 T1 Port GE Version) equipment works

The T1 data streams received on the T1 interfaces are converted by the T1oP engine of the T1oP equipment to Ethernet data packets (of a fixed size) and transported over the Ethernet network with UDP / IP, MEF or MPLS headers. At the receiving end the T1oP reconstructs the original data streams by removing the IP, MEF or MPLS headers and converts the Ethernet data packets back to T1 frames using highly reliable and accurate clock recovery mechanism. The 'VCL-T1oP' (8 T1 port GE Version) offers the user a choice of standard, T1 to packet and packet to T1 conversion mechanisms that include SAToP and CESoPSN technologies.

Highlights

- 19-Inch rack mountable
- 1U form factor (44mm high)
- 1+1 Redundant Power Supplies, AC and DC, or AC plus DC
- Redundant power supply inputs
- Extended Temperature Range: (-20° C to +60° C)
- EMI / EMC Complaint
- Real time battery backed clock with life in excess of 10 years

T1 Clock recovery and synchronization techniques

- Adaptive Clock Recovery (ACLK)
- Recovered Clock (RCLK) / Loop-Timed Clock
- Asymmetrical (One-Clock and Two-Clock) Clock
- Synchronization to an External Clock (ECLK)
- Synchronization to an Internal Clock
- Automatic clock priority selection with fall back
- Plesiochronous Clocking.

Key Features - T1 and T1oP Interface

- Supports 8 independent T1 interfaces.
- Internal, External, Adaptive, Recovered clock and Asymmetrical (One-Clock and Two-Clock) options for the T1 TDM port synchronization. Automatic clock priority selection with fall back.
- Supports CESoPSN payload mechanism to support the fractional T1 with data rate of 64Kbps to 1.544Mbps (DS0 timeslot level). User configurable data rate from 64kbps to 1544kbps, in steps of 64kbps.
- CESoPSN payload mechanism feature allows the user to optimize the packet switched network by limiting its usage to the corresponding number of time slots carried by a T1 channel.
- Supports SAToP payload mechanism to transport full T1 (transparent to the structure of the TDM frame useful for transporting framed / unframed T1 channels).
- Supports IETF-PWE3 (pseudo-wire), SAToP and CESoPSN transport mechanisms.
- Supports IP, MPLS and MEF8 (Metro Ethernet) tagging.
- Supports two T1 Linecode B8ZS and AMI.
- Supports three T1 framing modes SF, ESF and Unframed.
- Supports point-to-point, point-to-multipoint and drop and insert applications.
- Supports network latency / packet delay variation / jitter buffer of up to 512ms.
- Absolute and Differential times tamps.
- Jitter and Wander conforms to G.823 / G.824 and G.8261 and TDM specifications.
- RJ45 100 ohms balanced T1 interfaces.
- T1 Local and Remote Loopback (RLOOP) facility for testing and diagnostics.

Key Features - Ethernet / IP Network Interface

- Switching Capacity upto 6 Gbps, non-blocking
- 4 GigE Ports.
- Optical SFP based (1000Base-FX) and Electrical (10/100/1000Base-T) Ethernet port options.
 - 2 x 10/100/1000BaseT Copper Ports.
 - 2 x 1000BaseFX Optical Fiber Ports.
- Point-to-point and point-to-multipoint applications based on IP addressing.
- Supports drop and insert applications.
- Port Control Ingress Rate Limiting.
- 1+1 Ethernet link redundancy Rapid Spanning Tree Protocol.

Ethernet Port Trunking

- User configurable MTU (T1oP payload) packet size up to 1800 Bytes.
- Configurable payload size for each bundle
- Switch supports jumbo frame sizes of up to 9000 Bytes.
- Supports 802.1Q based QoS, 802.1p based packet priority.
- Port Based Priority (Classifying Services)
- DSCP and 802.1Q / 802.1p based packet tagging and prioritization
- Flow Control in an Ethernet Packet Networks: (Regulating Traffic)
- Port / Customer based bandwidth allocation (Port Rate Limiting)
- MPLS, MEF and UDP tagging for Ethernet traffic.
- Separate IP Address for TDM traffic and equipment management
- VLAN tagging for TDM traffic and equipment access / management

- Single / Double 802.1 VLAN tagging (Q in Q VLAN Tagging) -User configurable.
- UDP-specific "Special" Ethernet type.
- In band VCCV ARP.
- Broadcast DA.

Key Features explained

- Port Based Priority (Classifying Services) Port based Priority feature allows the user to assign priority to the individual Ethernet ports, so that traffic can be regulated according to the port on which that service is connected. The user may also assign highest priority to TDM (T1/T3) traffic and Ethernet services on a lower priority.
- VLAN Based Priority (Classifying Services) VLAN based Priority feature allows the user to assign priorities to different VLANs carrying various types of services / traffic according based on user categories and preferences. The user may assign highest priority to TDM (T1/T3) traffic and Ethernet services on a lower priority. User may also configure which TDM link should be given preference over the other TDM links when the uplink bandwidth falls below a particular threshold.
- Flow Control in an Ethernet Packet Networks: (Regulating Traffic) - Flow Control feature allows the user to regulate Ethernet traffic flow to minimize packet loss due to data bursts.
- Port / Customer based bandwidth allocation (Port Rate Limiting) - Port based Ingress Ethernet Rate Limiting allows the user to assign the bandwidth as per port / service requirements, in addition to provisioning traffic by using 802.1Q and 802.1p VLANs and packet priority.

System Management, Monitoring and Alarm Interfaces

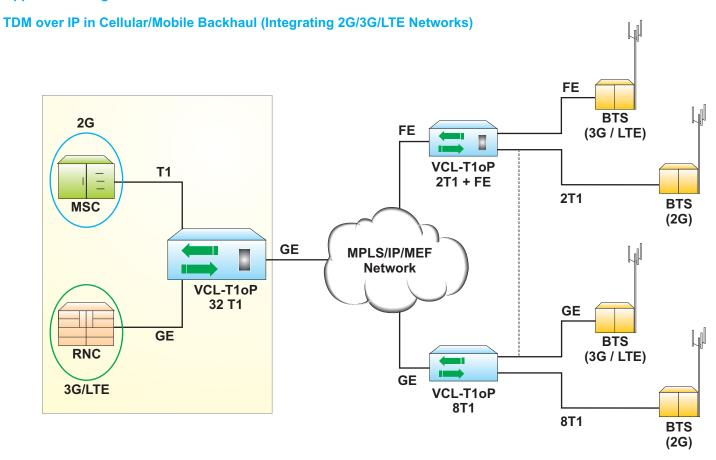
- NMS (Network Management System) to monitor multiple units from single Central Location.
- External Alarm Dry contact relay alarms are also available at rear of the system to connect the system to an external alarm.
- Supports system temperature monitoring with High Temperature threshold and Low Temperature threshold alarms and SNMP Traps.
- Supports SNMP V2 Monitoring and Traps.
- Self-test for checking system errors upon system bootup.
- Event Logging.
- Clock Performance Alarms.
- Network Performance Alarms.
- Network Performance Monitoring and Diagnostics.
- Online / remote upgrade of firmware.

System Access, Control and Management Options

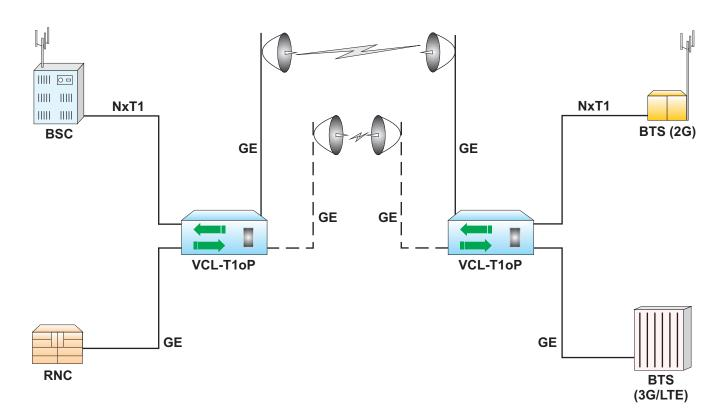
- Telnet
- CLI Control Interface (HyperTerminal or VT100).
- SNMP V2 Traps (MIB File provided).
- Windows based GUI (Graphical User Interface) for easy configuration, management and access. Ability to monitor multiple units from a single NMS.
- Password Protection.

OAM: Operation and Management Ports

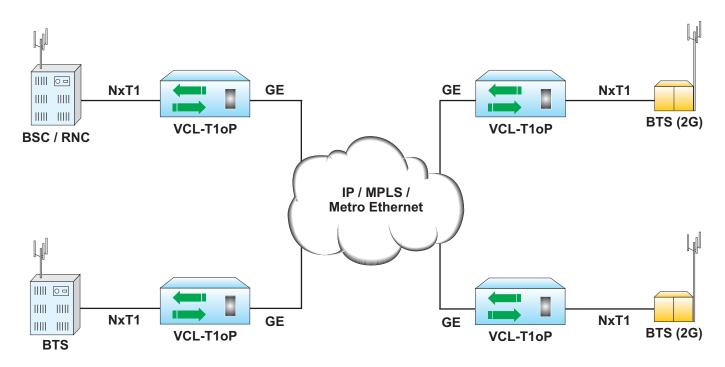
- RS232 Serial Port.
- USB COM Port.
- 10/100/1000BaseT Ethernet Management for In-band remote access.



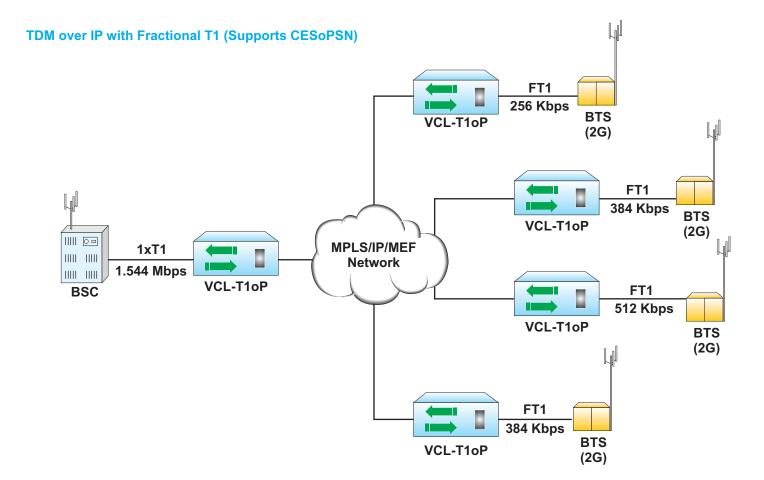
TDM over IP for 2G/3G/LTE - Typical Application in a redundant Wireless Network (1+1 Link Redundancy)



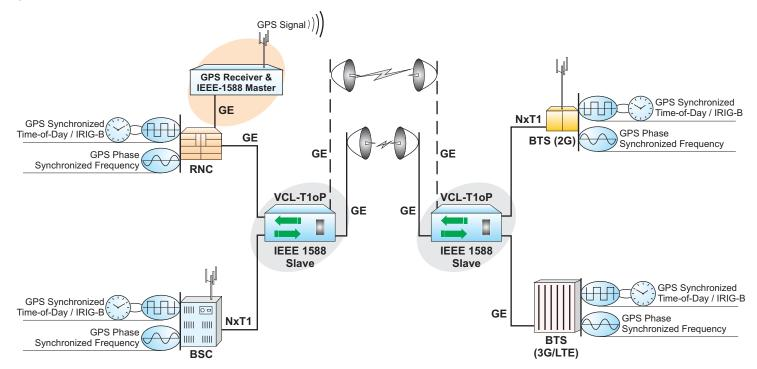
TDM over IP / Ethernet - Providing 2G/3G/LTE integration over an IP Cloud



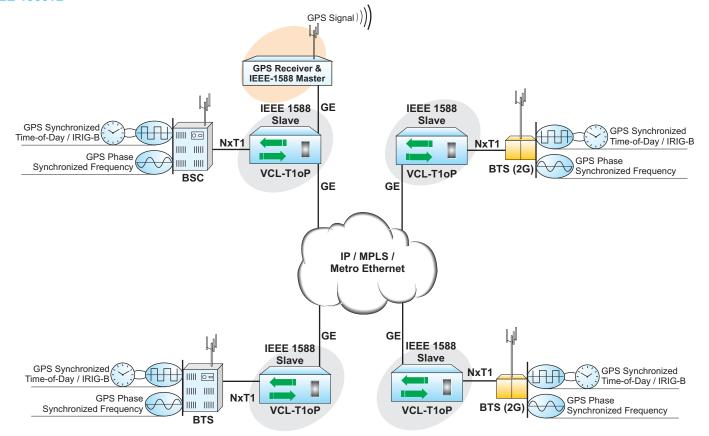
Note: Application illustrates link protection using Spanning Tree Protocol between all nodes.



TDM over IP for 2G/3G/LTE in a redundant Wireless Network (1+1 Link Redundancy) with IEEE 1588 v2* Synchronous Ethernet

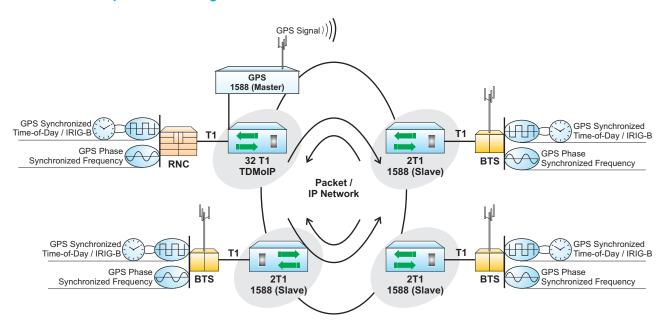


TDM over IP/Ethernet - Distributing T1s, ToD (Time-Of-Day) and Frequency Synchronization over an IP Cloud using IEEE 1588v2*

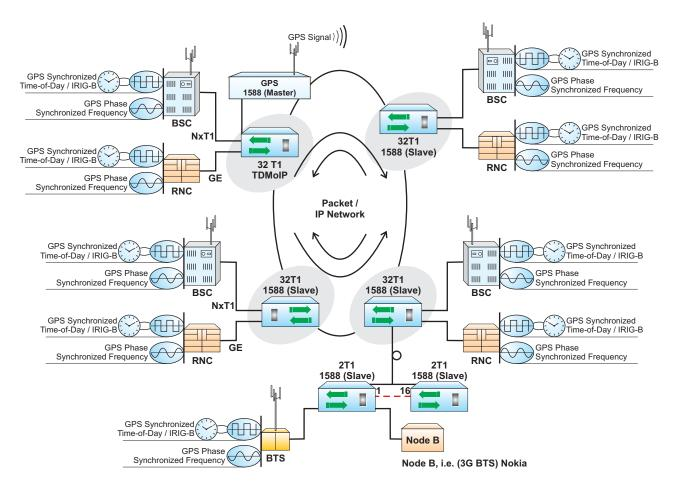


^{*} This option is available with T1oP with 1588v2 Version harwdare equipment (Part # VCL-T1oP-2T1 GE-4OE-1588-2U-2124)

TDM over IP/Ethernet: Using IEEE 1588v2* to distribute T1s along with ToD (Time-Of-Day) and Frequency Synchronization over Optical Fiber Ring

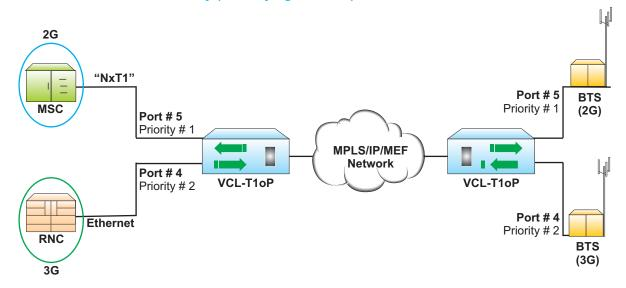


TDM over IP/Ethernet: Using IEEE 1588v2* to distribute T1s, ToD (Time-Of-Day) and Frequency Synchronization over a Complex Ring and Spoke Optical Fiber Networks



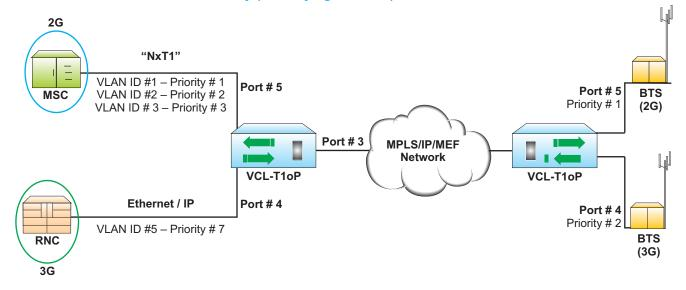
^{*} This option is available with T1oP with 1588v2 Version harwdare equipment (Part # VCL-T1oP-2T1 GE-4OE-1588-2U-2124)

TDM over IP/Ethernet - Port Based Priority (Classifying Services)



Notes: Port based Priority feature allows the user to assign priority to the 2G and 3G traffic ports, so that traffic can be regulated according to the port on which that service is connected.

TDM over IP/Ethernet - VLAN Based Priority (Classifying Services)

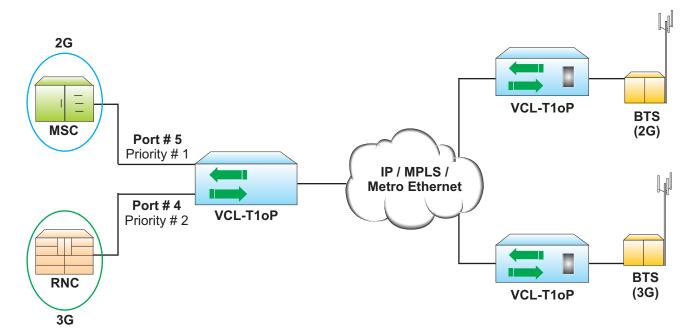


Notes:

VLAN based Priority feature allows the user to assign priorities to VLANs carrying different types of services / traffic according based on user preferences.

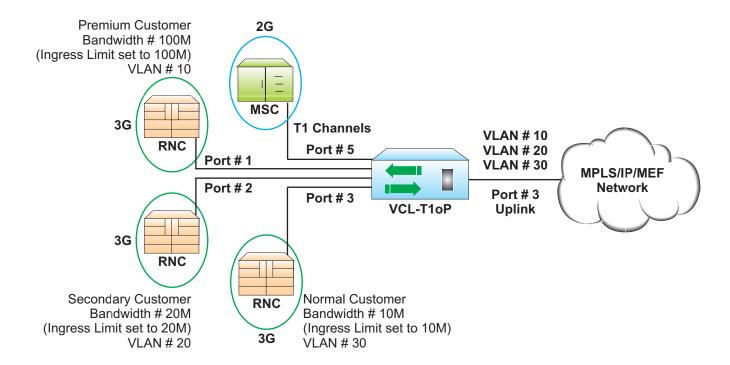
The user may configure the TDM traffic on highest priority and Ethernet service (3G data network) on a lower priority. User may also configure which TDM link should be given preference over the other TDM links when the uplink bandwidth decreases below a particular threshold.

TDM over IP/Ethernet - Flow Control in an Ethernet Packet Network (Regulating Traffic)



Notes: Flow Control feature allows the user to regulate the Ethernet traffic flow to minimize link to minimize packet loss due to data bursts.

TDM over IP/Ethernt Port / Customer based bandwidth allocation (Port Rate Limiting)



Notes: Port based Ingress Ethernet Rate Limiting allows the service provider to assigned the bandwidth as per customer requirements and separating their traffic by assigning 802.1Q based VLANs.

Technical Specifications

Max number of T1 Ports

T1oP Specifications

Protection

Maximum Frame Size

Switching Capacity

Max number of logical links	Up to 64
Synchronization clock	- Adaptive Clock Recovery
	recovery (ACLK) Options
	- Recovered Clock (RCLK) /
	Loop-Timed Clock
	- Asymmetrical (One-Clock
	and Two-Clock) Clock
	- Synchronization to an
	External Clock (ECLK) and
	an Internal Clock
	- Automatic fall back
Max number of Ethernet	2 x Gigabit Optical Ethernet
Ports	(SFP) and
1 0103	2 x 10/100/1000Base-T
	Electrical Ethernet
Supported Transport	ETF-PWE3, SAToP and
Supported Hallsport	CESoPSN Mechanisms
Currented DCN /Dealest	
Supported PSN (Packet	UDP, IP, MPLS and MEF
Switched Networks) type	000 1 = 000 1 = ===lest ==i==ite:
QoS	802.1q, 802.1p packet priority
T1 Interface	
Number of Ports	Number of Ports 8
	(supporting 64Kbps upto
	1.544Mbps on each port)
Framing Formats	Unframed, SF and ESF
Line Coding	B8ZS and AMI
Compliance	ITU-T G.703, G.704, G.706
·	and G.732
Jitter and Wander	Complies to ITU-T G.823,
	G.824
Line Impedance	100 Ohms
Protection	- Optional Metallic and
	Longitudinal Protection
	- ESD protection
Ethernet Interface	
Number of Ports	2 Gigabit optical ports and
	2 GigE (electrical) ports,
	complies with IEEE802.3,
	802.1Q and 802.1P
Electrical	10/100/1000 Auto-negotiation /
	MDI-X (Auto-sensing),
	Full-Half Duplex, RJ45
	Electrical Connector
Optical	1000Base-FX (Gigabit
	Ethernet), SFP

ESD protection

9000 Bytes (Jumbo Frames)

Upto 6 Gbps, Non-blocking

Number of Ports 8

Gigabit Optical Ethernet Specifications

Туре	SFP	
Compliance	- Compliant with IEEE 802.3z	
	Fast Ethernet 1000BASE-LX	
	- MSA Compliant	
	- RoHS	
	- EMI	
	- ESD	
	- DDM	
Safety	Class 1 Laser Safety/	
	IEC-60825 Compliant	
Bit Rate	1.25 Gbps	
Wavelength	1310 / 1550 nm	
Distance	stance 550m to 80Kms, as per order	
Optical Connector	LC	

Power Consumption

Power Consumption	<18 Watts	

Power Supply Options

- Dual Redundant (AC + DC)
- 1+1 AC power (100 to 240V AC, 50/60 Hz)
- 1+1 DC (-48V) power (40 to 72V DC)
- 1+1 DC (-24V) power (18 to 40V DC)
- AC or DC
- EMI/EMC compliant.

Command Language

- Windows based GUI (Graphical User Interface).
- Command Line Interface (English text commands)

Management and Control Interfaces

- COM Port (RS232 Serial Port)
- USB Port
- 10/100/1000BaseT Ethernet Port (each multiplexer may be assigned an IP address and connected to a LAN / IP network for remote access and management through the 10/100/1000BaseT Ethernet Port for inband configuration, management and access).
- Telnet
- SNMP, V2
- Additionally, a Windows based GUI (Graphical User Interface) for easy configuration, management and access.

Technical Specifications

AC Power Supply Specifications

Input AC Voltage	110 / 220 Volts AC	
Range of input AC voltage	100 V to 240 V AC,	
	50Hz/60Hz.	
AC Input Connector	IEC Connector	

24V DC Power Supply Specifications

Power Supply	24V DC
Range of input	18V to 40V DC
Input voltage reversal protection	Provided
Under voltage protection	<4.85V
Over voltage protection	> 5.15V
Efficiency at full load	>90%@5V/8A
	(when input voltage 24V)
Ripple at full load	<5mVrms
Spike at full load	<50mV

48V DC Power Supply Specifications

Power supply	-48V DC
Range of input	-40V DC to -72V DC
Under voltage protection	<4.85V
Over voltage protection	> 5.15V
Efficiency at full load	>91% @ 5V/10A
	(when input voltage -48V)
Ripple at full load	<5mVrms
Spike at full load	<50mV

Environment

Temperature	-20° C ~ +60° C for
	Operation
Humidity	5% to 95% (35° C)
	Non-condensing

Regulatory Compliance

- Safety IEC 60950 Safety IEC 60950
- CE
- RoHS
- Complies to ANS/IEC standards
- Complies with Telecom Part 68, FCC Part 15 and CISPR 22 Class A
- EMC EN55022: 1998 + A1 and A2
- EMC En55024,
- Operation ETS 300 019 Class 3.2
- Storage ETS 300 019 Class 1.2
- Transportation ETS 300 019 Class 2.3

NMS (with Telnet) OAM port Specifications

Network Interface	RJ-45 10/100/1000BaseT
	(Auto sensing)
Compatibility	Ethernet Version 2.0
	IEEE802.3
Protocols supported	ARP, UDP/IP, TCP/IP, Telnet,
	ICMP, SNMP
Management	SNMP, Serial login, Telnet login,
EMI Compliance	- Radiated and conducted
	emissions complies with Class
	B limits of EN55022:1998
	- Direct and Indirect ESD
	complies with EN55024: 1999
	- RF Electromagnetic Field
	Immunity complies with
	EN55024:1998
	- Electrical Fast Transient/Burst
	Immunity complies with
	EN55024:1998
	- Power Frequency Magnetic
	Field Immunity complies with
	EN55024:1998
	- RF Common Mode Conducted
	Susceptibility complies with
	EN55024:1998

External Alarms

- Dry Contact Relay 2 Form C
- Rated upto 72V DC, 1 Amp.

Chassis

- 1U High (44mm)
- 19-inch rack-mounting shelf
- Also available in Desktop / Table Top Version.

Mechanical Specification

Height	44 mm (1U)
Depth	260 mm
Width	480 mm (19 inch rack Mountable)
Weight	4 Kgs.

Ordering Information

S. No.	Part #	Product Descriptions	Remarks
1	VCL-T1oP-8T1	VCL-8T1 over Ethernet Multiplexer (TDM over IP)	CORE UNIT without
	GE-20E-2109	19-inch 1U High Rack Mount version	PSUs.
		Supports:	
		- Upto 8 x T1 [RJ45 (F)]	
		- 4 x Ethernet Ports (1000Mbps, Gigabit)	
		- 2 x Electrical Ethernet Ports [RJ45 (F)]	
		- 2 x Optical Ethernet Ports [SFP based / without SFPs]	
		- 1 x System Core Cables, Installation Accessories, Documentation,	
		System User Manual / Disk (Set)	
		- OAM [SNMP, Telnet (RJ45 Port) and Serial Port (USB and DB-9 COM Port)]	
		* Add Power Supply Option from below	
Add O	CXO option if require	ed	
1	OCXO	Add High Stability Timing, Ultra Low Noise	осхо
		OCXO (oven-controlled crystal oscillator) optional	
Power	Supply Options		
1	AC220	1 x 100-240V AC Power Supply Input	Any One Option.
2	DC048	1 x (-) 48V DC Power Supply Input	7 trly One Option.
3	ACDC	1 x 100-240V AC Power Supply Input	
		1 x (-) 48V DC Power Supply Input	
4	AC220R	2 x 100-240V AC Power Supply Input [Redundant]	
5	DC048R	2 x (-) 48V DC Power Supply Input [Redundant]	
Ethorn	et SFP Options		
1	VCL-EMOD 0206	1.25Gbps SFP Transceiver Duplex LC, 850nm, 550m, MMF	Maximum 2 SFPs per
2	VCL-EMOD 0205	1.25Gbps SFP Transceiver Duplex LC, 1310nm, 10Km, SMF	CORE UNIT.
3	VCL-EMOD 0231	1.25Gbps SFP Transceiver Duplex LC, 1310nm, 20Km, SMF	- OOKE OKKI
4	VCL-EMOD 0255	1.25Gbps SFP Transceiver Duplex LC, 1310nm, 40Km, SMF	_
5	VCL-EMOD 0155	1.25Gbps SFP Transceiver Duplex LC, 1550nm, 40Km, SMF	_
6	VCL-EMOD 0256	1.25Gbps SFP Transceiver Duplex LC, 1550nm, 80Km, SMF	_
	1		
	and Accessories O		
1	VCL-HRNS 1229	Optical Patch Cord Connectorized Cable [2LC-2LC, 3m, SM]	As per Site
2	VCL-HRNS 1238	Optical Patch Cord Connectorized Cable [2LC-2LC, 10m, SM]	Requirement.
3	VCL-HRNS 1242	Optical Patch Cord Connectorized Cable [LC-FC, 10m, SM]	_
4	VCL-HRNS 1243	Optical Patch Cord Connectorized Cable [2LC-2FC, 10m, SM]	_
5	VCL-HRNS 1239	Optical Patch Cord Connectorized Cable [LC-SC, 10m, SM]	
6	VCL-HRNS 1258	Optical Patch Cord Connectorized Cable [2LC-2SC, 10m, SM]	_
7	VCL-ECON 1172	Connector (Attenuator LC-LC (10 db.))	-
8	VCL-ECON 1173	Connector (Attenuator LC-LC (20 db.))	-
9	VCL-ECON 1186	Connector (Attenuator FC-FC (10 db.))	_
10	VCL-ECON 1187	Connector (Attenuator FC-FC (20 db.))	_
11	VCL-ECON 1197	Connector (Attenuator SC-SC (10 db.))	1

Note: 1. SPFs to be added if 1000BaseSX/LX (Optical) Ethernet Ports are required.

Connector (Attenuator SC-SC (20 db.))

VCL-ECON 1198

^{2.} Redundant power supply to be added, if required.

VCL-T1oP	8T1 Port GE	Version

Notes:	

Technical specifications are subject to changes without notice. All brand name and trademarks are the property of their respective owners. Revision 3.0 - September 10, 2018

U.K.

Valiant Communications (UK) Ltd Central House Rear Office 124 High Street, Hampton Hill Middlesex, TW12 1NS, U.K.

E-mail: gb@valiantcom.com

U.S.A.

Valcomm Technologies Inc. 4000 Ponce de Leon, Suite 470 Coral Gables, FL 33146 U.S.A.

E-mail: us@valiantcom.com

INDIA

Valiant Communications Limited 71/1, Shivaji Marg, New Delhi - 110015, India

E-mail: mail@valiantcom.com